The Spirax Sarco VIM20 Flowmeter

Easy metering without process shutdown



First for Steam Solutions



EXPERTISE | SOLUTIONS | SUSTAINABILITY

VIM20 Flowmeter

The VIM20

The VIM20 vortex insertion flowmeter delivers volumetric, mass and energy flow monitoring of gas, liquid or steam. It is suitable for hot tapping, which means it can be installed and maintained under full flow conditions, without shutdown. This avoids the expense and disruption to processes that are often associated with the installation of equipment and helps you to start gathering performance data sooner; allowing you to monitor energy costs and make adjustments where necessary to improve efficiency.

How the VIM20 works

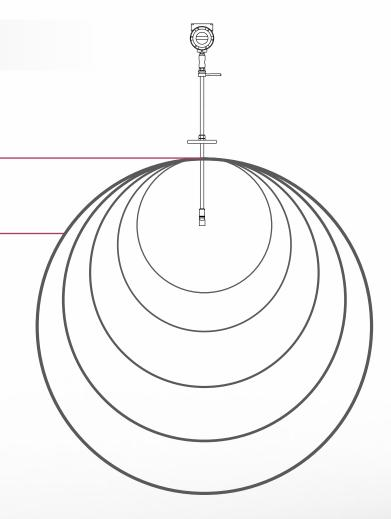
The VIM20's bluff body is accurately positioned within the flow. As flow passes over the bluff body, vortices are shed from either side of the bluff body at a frequency that is proportional to the flow velocity. These vortices are measured by a sensor positioned behind the bluff body and translated into flow velocity past the bluff body. A calculation of the pipeline flow profile is made and is used to correlate the local flow velocity to the overall flow rate in the pipe.

The integral RTD provides real-time temperature monitoring for sensor calibration and accurate flowrate monitoring, as well as for the flow computer to output a true density-compensated mass flow signal accurate to $\pm 1.5\%$ of rate with liquids and $\pm 2.0\%$ of rate with gas or steam.

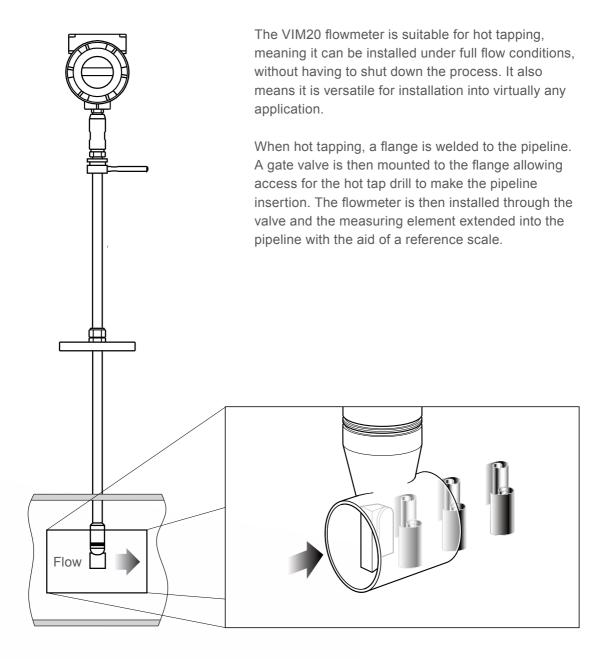
One For All

The VIM20 has only one access point for flow, pressure and temperature, reducing the cost and effort usually associated with installation and maintenance.

It can be used on a wide range of pipe sizes, from DN50 (2") upwards, making it a suitable meter for installation in many applications.



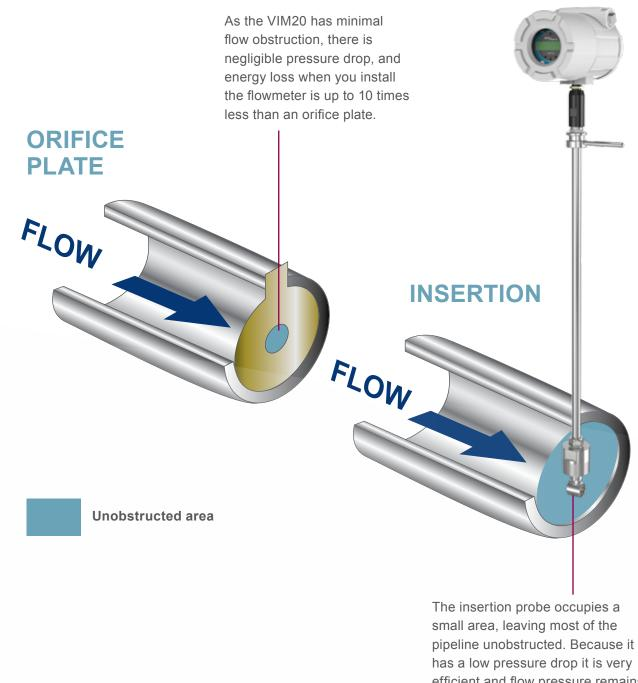
Hot tapping



As the VIM20 can be fitted directly into operational pipework, installation is quick and easy without process shutdown. The cost of labour is reduced and data can be gathered more swiftly. Typical savings can be as much as 80% for DN600 pipelines and 50% for the DN250 pipelines.

Furthermore, as the flowmeter can be removed and re-fitted without downtime, the costs associated with repair, maintenance and re-calibration are reduced.

Low Pressure Drop



efficient and flow pressure remains high.

Specifications

Temperature	Process	S option - Standard	-200 °C to +260 °C	-330 °F to +500 °F	
		H option - High	-267 °C to +400 °C	-488 °F to +750 °F	
	Ambient	Operating	-40 °C to +60 °C	-40 °F to +140 °F	
		Storage	-40 °C to +85 °C	-40 °F to +185 °F	
	Style connection	Connection/Rating			
	Compression fitting	2" Male NPT ASME Class 600			
		2" ASME B16.5 Class 150 or DN50 EN1092-1 PN16			
Pressure ratings		2" ASME B16.5 Class 300 or DN50 EN1092-1 PN40			
		2" ASME B16.5 Class 600 or DN50 EN1092-1 PN63			
	Packing gland and Removable retractor	2" Male NPT ASME Class 300			
		2" ASME B16.5 Class 150 or DN50 EN1092-1 PN16			
		2" ASME B16.5 Class 300 or DN50 EN1092-1 PN40			
	Packing gland and Permanent retractor	2" Male NPT ASME Class 600			
		2" ASME B16.5 Class 150 or DN50 EN1092-1 PN16			
		2" ASME B16.5 Class 300 or DN50 EN1092-1 PN40			
		2" ASME B16.5 Class 600 or DN50 EN1092-1 PN63			
	Alphanumeric 2 lin	ne x 16 character LCD	digital display		
Display	Six pushbuttons for full field configuration				
	Pushbuttons can be operated with magnetic wand without removal of the				
	enclosure covers				
	Display can be mounted in 90° intervals for better viewing				
	Mass flowrate accuracy for see and steam based on EQ. 100% of processor range				
Accuracy	Mass flowrate accuracy for gas and steam based on 50-100% of pressure range				

Process variables	Liquids	Gas and steam	Repeatability	Stability over 12 months
Volumetric flowrate	± 1.2% of rate	± 1.5% of rate	± 0.1% of rate	± Negligible
Mass flowrate	± 1.5% of rate	± 2.0% of rate	± 0.2% of rate	± 0.2% of rate
Temperature	± 1.0 °C (± 2.0 °F)	± 1.0 °C (± 2.0 °F)	± 0.1 °C (± 0.2 °F)	± 0.5 °C (± 0.9 °F)
Pressure	± 0.3% of full-scale	± 0.3% of full-scale	± 0.05% of full-scale	± 0.1% of full-scale
Density	± 0.3% of reading	± 0.5% of reading	± 0.1% of reading	± 0.1% of reading

Response time Adjustable from 1 to 100 seconds

Operating Companies

EMEA

Belgium		Netherlands
Czech Re	public	Poland
Denmark		Portugal
Egypt		Russia
Finland		South Africa
* France		Spain
Germany		Sweden
Ireland		Switzerland
* Italy		Turkey
Middle Ea	st *	UK
Norway		

Americas

* Argentina Colombia * Brazil * Mexico Canada Peru Chile *USA

Asia Pacific

Australia	New Zealand
* China	Philippines
India	Singapore
Indonesia	South Korea
Japan	Taiwan
Malaysia	Thailand

* Manufacturing sites



SB-P339-08 MI Issue 1

Sales Offices

EMEA

Austria Hungary Ivory Coast Jordan Kazakhstan Kenya Romania Slovak Republic Ukraine

Americas

Costa Rica Panama

Asia Pacific

Cambodia Hong Kong Myanmar Vietnam

Distributors

EMEA
Algeria
Bahrain
Bulgaria
Cameroon
Croatia
Cyprus
Ethiopia
Estonia
Ghana
Greece

Iceland Israel Kuwait Latvia Lebanon Lithuania Madagascar Malawi Malta Mauritius

Honduras

Jamaica

Nicaragua

Paraguay

Fiji

Morocco Namibia Nigeria Oman Qatar Saudi Arabia Slovenia Sudan

Americas

Bolivia Dominican Republic Ecuador El Salvador Guatemala

Trinidad and Tobago Uruguay Netherland Antilles

Asia Pacific Bangladesh

Pakistan



Spirax-Sarco Limited, Charlton House, Cheltenham, Gloucestershire, GL53 8ER, UK T +44 (0)1242 521361 F +44 (0)1242 573342 E enquiries@uk.spiraxsarco.com

Spirax-Sarco ensures that it is fully compliant with all United Nations, European Union and U.S. sanctions in relation to the supply of its products and services.